

# The German Travel Market TABLE OF CONTENTS

2022

GENERAL	3	Travel income and travel expenses of Germans			
Growth industry back on track		The average duration of main holiday trips			
The economic importance of the tourism industry at a glance		The 10 most popular short breaks destinations in Germany			
Market Structure in the German tourism market 2023		The 10 most popular short break destinations abroad			
2023		Short breaks in Germany and abroad			
TRAVEL AGENCY AND TOUR OPERATOR MARKET IN GERMANY	7	Overnight stays within Germany  The most important source markets for Germany			
Development of the tour operator sales in Germany		,			
Travel agencies make a difference		MEANS OF TRANSPORT	26		
Employees of travel agencies and tour operators		The most popular means of transport for holiday trips			
Flight ticket sales of IATA-Airlines via travel agencies in Germany		The 5 biggest airports in Germany			
DESTINATIONS IN GERMANY AND ABROAD  International tourist arrivals		Passenger volume in aviation			
		Cruise: Passengers on rivers and oceans			
The 5 most popular city trips in Germany 2023		The cruise market in Germany			
The German holiday destinations worldwide		BUOINFOO TRAVEL MARVET	32		
The 10 most popular domestic destinations within		BUSINESS TRAVEL MARKET	32		

Germany

The 10 most popular foreign destinations for Germans

Development in the German business travel market 2022

#### **Growth industry back on track**

#### HOLIDAY DEMAND BACK TO PRE-PANDEMIC LEVELS

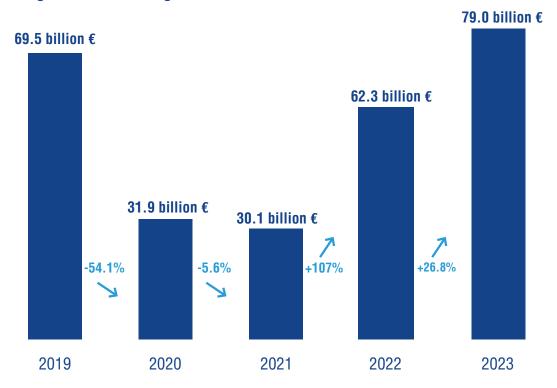
#### Travel spending increases significantly

Germans want to travel and they are travelling: the holiday travel market is visibly recovering from coronavirus - the travel industry has returned to growth. The pandemic caused travel spending to plummet. This was followed by two difficult years for the travel industry. The recovery then began in 2022 - but still with restrictions on travel. 2023 is the first travel season since coronavirus to close well above the pre-pandemic figures.

Travel spending rose by around 27 per cent - to a new record of **79 billion euros**. Travel agencies and tour operators benefited from the strong demand for package holidays.

Germans were particularly keen to travel abroad: package holidays to the Mediterranean and sunshine destinations on medium and long-haul routes were - alongside cruises - the top sellers among tour operators.

#### Travel spending is on the rise again



3

#### The

#### **ECONOMIC IMPORTANCE**

#### of the tourism industry at a glance



#### 65.0 million

holiday trips of days or more (previous year: 67.1 million)



#### 54.6 million

persons on holiday trips of 5 days or more (previous year: 52.9 million)



#### 2.9 million

employees in the tourism industry in Germany (= 7% of all jobs)



#### more than 50%

of the tour operator trips the Germans book via travel agency



#### 2,300

tour operators in Germany



#### 1 2

Frequency of travel (Average number of holiday trips per traveller)



#### 77.1%

Travel intensity (percentage of population travelling)



#### 487.2 million

overnight stays by residents and non-residents in Germany (+8.1%)



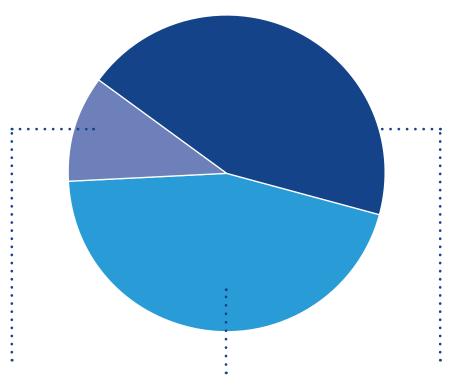
#### ≈ 22%

of the journeys of German citizens are spent in Germany in 2023.

#### Market structure in the

#### **GERMAN TOURISM MARKET**

2023



11%

Product portals and others

8.7 billion €

Websites on which only one product type is offered (e.g. hotel, flight, car rental portals) **47%** 

Tour operators / travel agencies

37.3 billion €

Bookings of tour operator trips

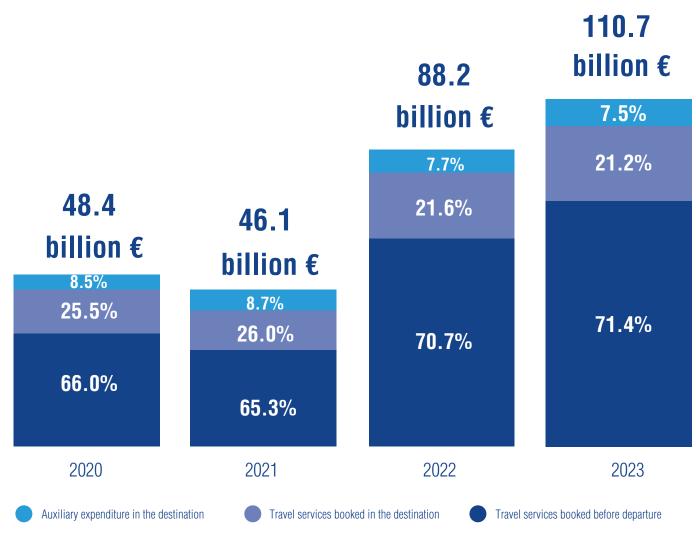
42%

Service providers
Online + Offline

33.1 billion €

Airlines, train and car rental companies, hotels, long-distance bus companies, event organisers etc.

### Distribution of total expenditure on private and holiday travel of German households with at least one overnight stay



# TRAVEL AGENCY AND TOUR OPERATOR MARKET IN GERMANY





### Development of the TOUR OPERATOR SALES

in Germany





12.5 billion €

Total turnover 2020



11.4 billion €

Total turnover
2021



28.5 billion €

Total turnover 2022



37.3 billion €

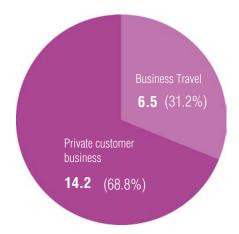
Total turnover 2023

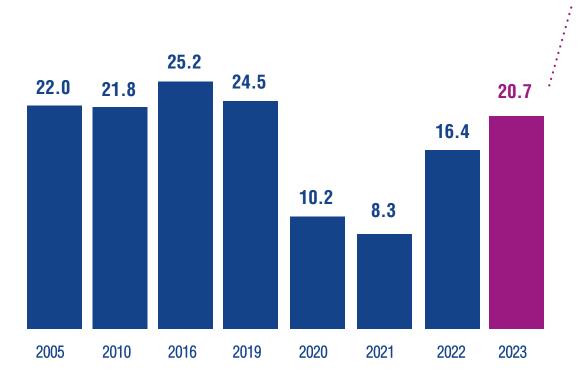


#### TRAVEL AGENCIES

#### make a difference

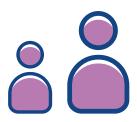
Sales development in billion Euros (holidays and business travel)





#### Employees of

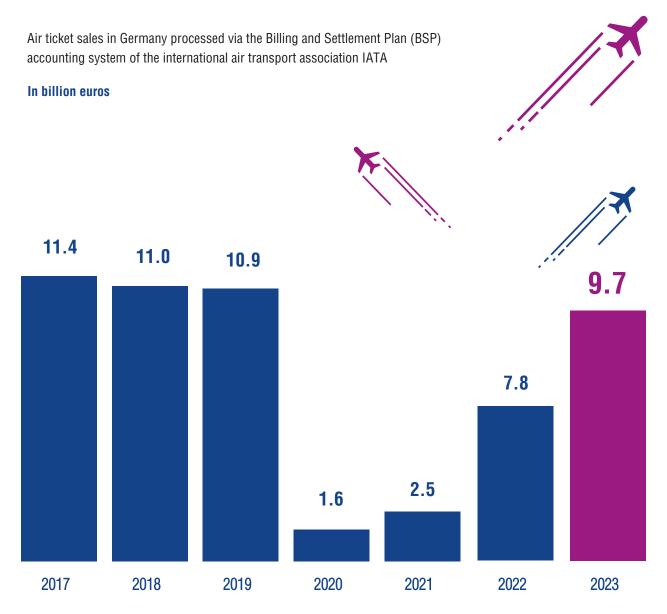
#### TRAVEL AGENCIES AND TOUR OPERATORS

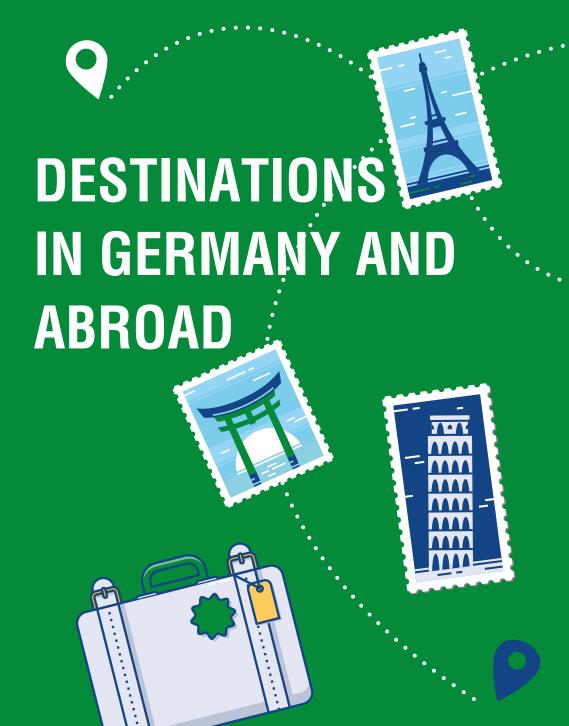




## Flight ticket sales of IATA-AIRLINES

#### via travel agencies in Germany

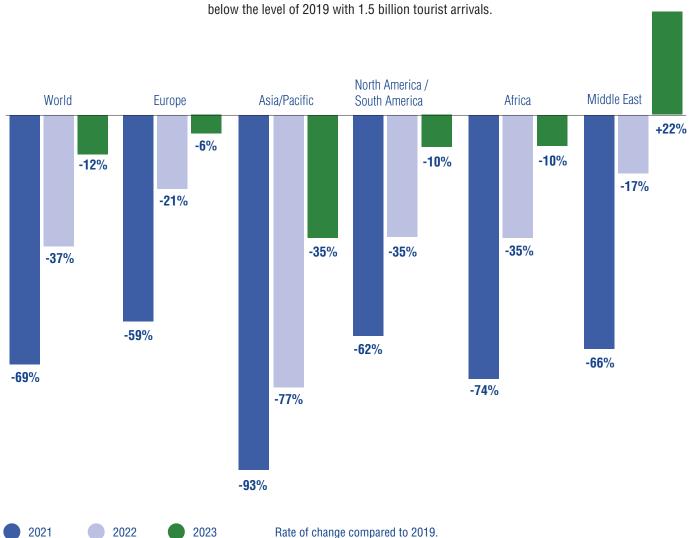






## International TOURIST ARRIVALS

After the dramatic decline in global tourism arrivals in 2020 international tourism has largely recovered. In 2023, there were 1.3 billion tourist arrivals. These were therefore only slightly



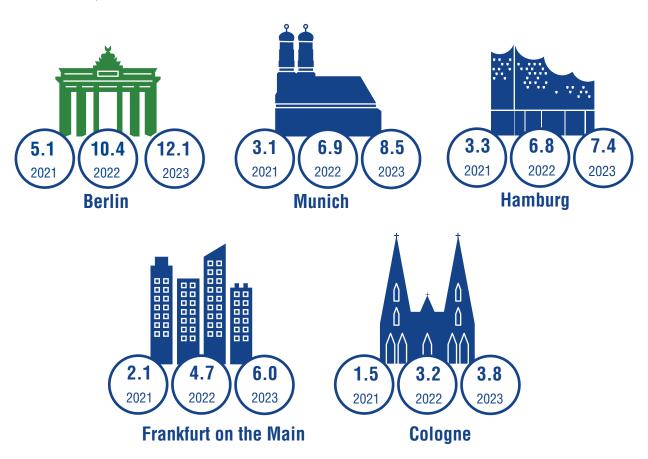
Source: UN Tourism

13

# The 5 most popular CITY TRIPS in Germany 2023

The recovery in tourism is also evident in city breaks.

#### Guest arrivals, in million visitors



## The HOLIDAY DESTINATIONS OF THE GERMANS

#### worldwide

#### Number of holiday trips of five days or more 2023



65.0 million

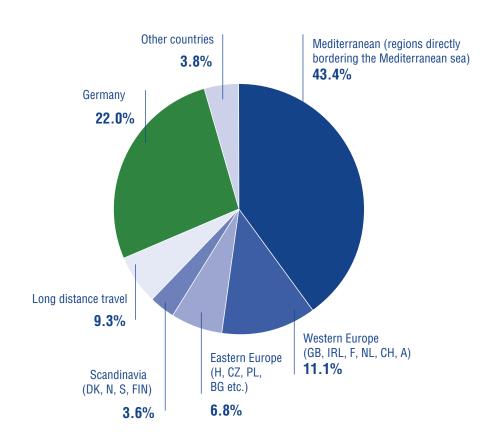
long holiday trips of the Germans

**78.0%** 

thereof abroad

22.0%

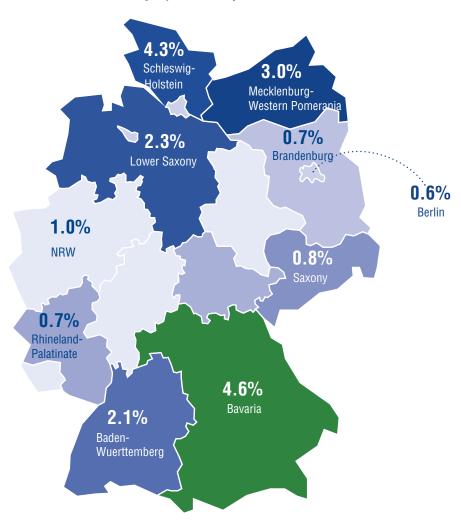
thereof Germany



# The 10 most popular DOMESTIC DESTINATIONS

#### within Germany

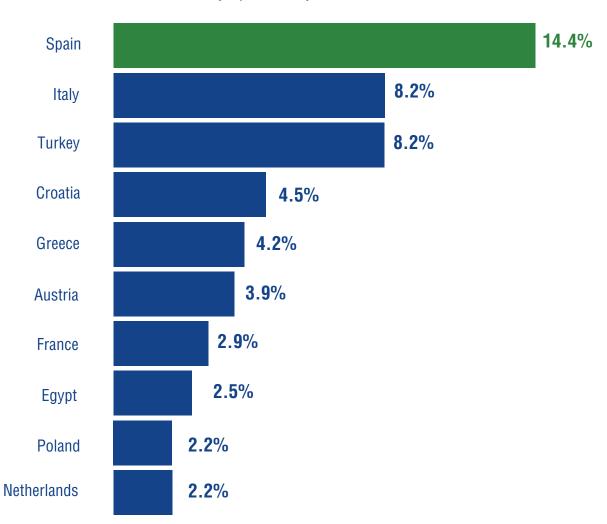
#### Share of all holiday trips of five days or more 2023



# The 10 most popular FOREIGN DESTINATIONS


#### for Germans

#### Share of all holiday trips of five days or more 2023




#### TRAVEL INCOME AND TRAVEL EXPENSES

#### of Germans



Income

33.8 billion €

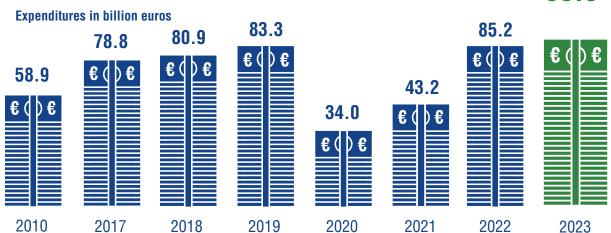


**Expenses** 

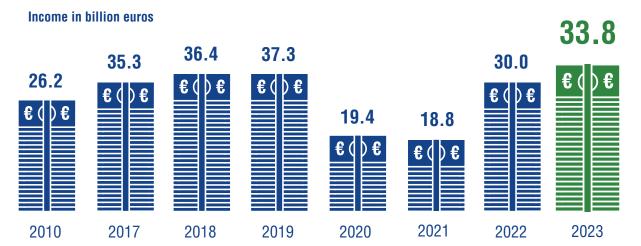
95.9 billion €



95.9



#### **Germany's income from international travel**



# The AVERAGE DURATION

#### of main holiday trips

#### Ø length of stay in days (main holiday trips)





13.3 days

was the average duration of travel in 2023.



**13.0** 2022



**13.0** 2018



**12.2** 2021



**13.2** 2010



**11.6** 2020



**13.4** 2008



**13.0** 2019



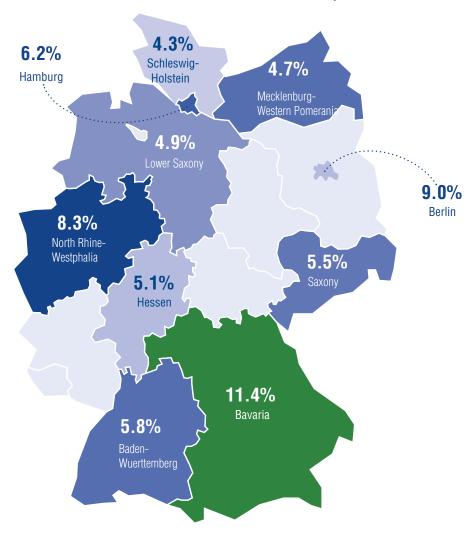
**15.1** 1998

#### The 10 most popular

#### **SHORT TRIP DESTINATIONS**

#### of Germans in Germany

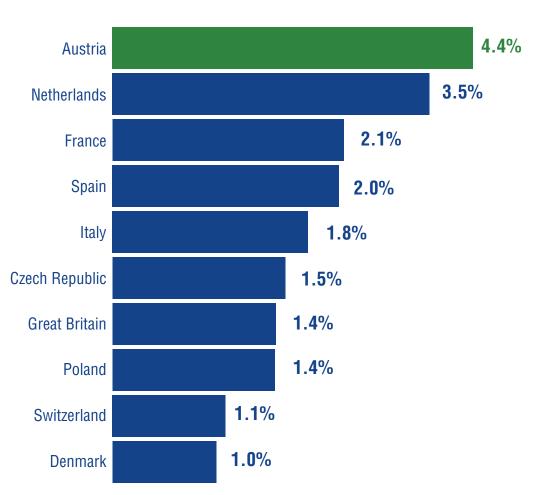
#### Share of all short breaks, travel duration two to four days in 2023



### The 10 most popular SHORT TRIP DESTINATIONS

#### of Germans abroad

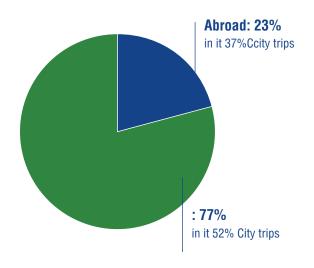
#### Share of all short breaks, travel duration two to four days in 2023



#### SHORT BREAKS IN GERMANY AND ABROAD

#### by Germans

#### Travel duration two to four days in 2023





#### Day trips made by Germans 2023

Number of one-day private trips in thousands (from 50 km distance)



# OVERNIGHT STAYS

X


X

in Germany

Tourism in Germany continues to recover from the declines during the coronavirus restrictions. The total number of overnight stays in Germany rose by 8.1% to 487.2 million.

X

X

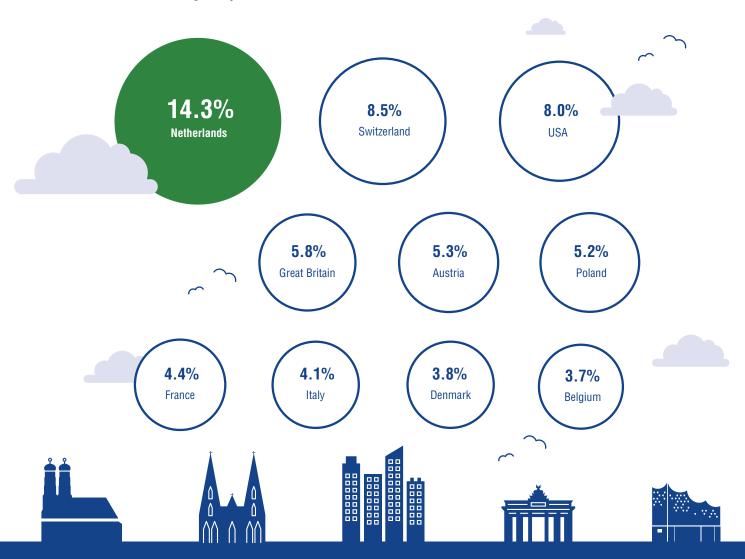


#### The most important

#### **SOURCE MARKETS**


for Germany

#### Share of all overnight stays from abroad 2023





# MEANS OF TRANSPORT

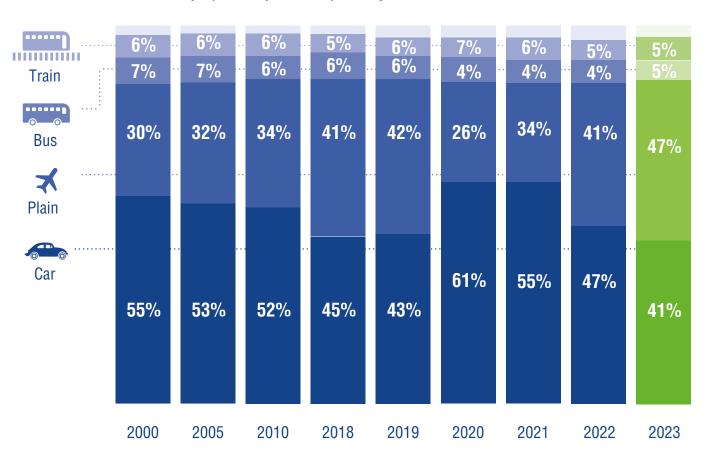


#### The most popular


#### **MEANS OF TRANSPORT**


#### for holiday trips

#### German holiday trips of 5 days or more, percentage share



# The 5 biggest Airports in Germany





#### PASSENGER VOLUME

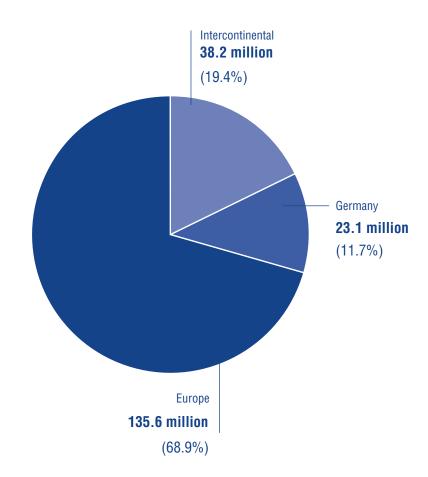
#### in aviation

Following the sharp declines due to the coronavirus measures, air traffic continued to recover in 2023.

A total of **196.9 million passengers** took off and landed at German airports (2022: 165.1 million).

This is an increase of **18.5%** compared to 2022.





#### **CRUISES**

#### Passengers on rivers and oceans




# The Cruise Market

#### Germany

0		•			
Ocean Cruises	2019	2021	2022	2023	
Number of passengers	2,943,400	736,600	2,526,100	2,961,900	
Expenses in advance, in million euros	.5,121.0	907.9	3,423.8	4,649.6	
Expenses in advance, per person/trip	1,740 €	1,233 €	1,355 €	1,570 €	X
Ø Travel time	10.9 nights	8.8 nights	9.8 nights	10.1 nights	
River Cruises	×	2021	2022	0000	
Number of passengers	2019 <b>727,400</b>	209,400	2022 <b>644,800</b>	2023 <b>700</b> , <b>000</b>	
Expenses in advance, in million euros	853.2	241.2	685.3	829.1	X
Expenses in advance, per person/trip	1,173 €	1,152 €	1,063 €	1,184 €	
Ø Travel time	8.3 nights	7.4 nights	7.6 nights	7.4 nights	



# **BUSINESS TRAVEL MARKET**



#### **Development in the German**

#### **BUSINESS TRAVEL MARKET**

2022

	2019	2021	2022
Number	195.4 million	41.4 million	75.1 million
Average costs	312 €	334 €	371 €
Costs per person / day	162 €	147 €	154 €
Total overnight stays Business Travel	74.3 million	24.1 million	47.6 million
Total costs	55.3 billion €	13.4 billion €	26.9 billion €
Thereof companies with 10-500 employees	42.3 billion €	10.2 billion €	21.0 billion €
Thereof companies with >500 employees	13.0 billion €	3.2 billion €	5.9 billion €



In 2022, there were a total of 75.1 million business trips by employees of companies based in Germany.

# Imprint YOUR CONTACTS at DRV

As the central association, the DRV represents the travel industry in Germany and is primarily committed to the interests of tour operators and travel agents. Behind the DRV is a significant economic force: its members generate the majority of sales in the tour operator and travel agent market. Several thousand member companies, including numerous tourism service providers, make the DRV a strong community that bundles the diverse interests.



Norbert Fiebig
President
fiebig@drv.de



**Dirk Inger**Managing Director inger@drv.de



Olaf Collet

Head of statistics
collet@drv.de



Torsten Schäfer
Head of communications
schaefer@drv.de



Kerstin Heinen Head of Media Relations heinen@drv.de

